

Contents

03 17 Introduction Flooring Collection **05** 19 About Us Applications 09 21 Trims & Finishes Origins Collection 11 **23** Harmony Collection Product Specifications 13 **25** Elegance Collection Manufacturing & Installation

29

PVC


15

Tile Effect Collection

Today's alternative to tiles

With easy installation, no grouting and a unique high-performance fitting system, Perform Panel is the beautiful, efficient, modern alternative to tiles. Available in a large selection of stylish designs across four core ranges, Perform Panel works with any interior scheme. Made in the UK, by a family firm trusted by the building industry for over 163 years.





No other panel performs like Perform Panel

Perform Panel works beautifully for bathrooms - and many other applications. Being five times faster to fit than tiles and exceptionally easy to maintain, our wall panels are perfect for a wide range of projects from bathroom wet walls to hygienic wall cladding in commercial properties.


Nu-lock. Just click to fit.

Our unique Nu-Lock tongue-and-groove click system gives you a seamless, practically invisible finish, a major improvement on the traditional straight joint profile. The Nu-Lock system is available in almost all of our designs. While accuracy of pattern alignment is dependent on scale of pattern, Nu-Lock will ensure fast and seamless results that last a lifetime.

Scan here to see how Nu-lock panels fit together seamlessly








Keeping at the core

In our commitment to delivering quality, high performing products we use plywood in the core of our panels. Our standard panels feature an Indonesian 5-ply core and Nu-lock panels feature a Latvian 7-ply Birch plywood core. Certified as responsible purchasers of timber and members of Timber Development UK, our cores are only sourced from FSC and PEFC certified suppliers.





Five times faster than tiles



Save time & money with Perform Panel



Seamless finish for easy cleaning



Backed by a 35 year guarantee



Design without borders




Origins Collection contemporary designs and

Wide-ranging **Hard-wearing** Ultra-modern

deep tones.

Where the Perform Panel story begins. Striking,

exceptional performance in a spectrum of colour from bright, light hues to rich,




10 09

Travertino

White Bonito

White Frost

White Gloss



Harmony Collection

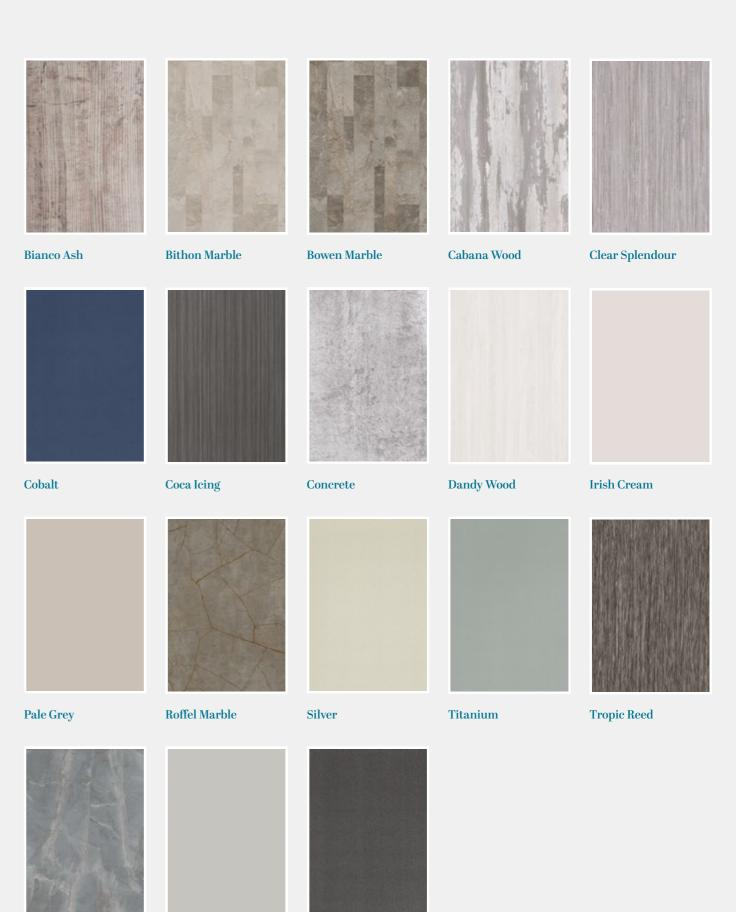
Classic colours and seductive textures combine in a collection that adds luxury to any project. The Harmony Collection includes designs ranging from understated elegance to glamorous, boutique-hotel chic.

Simple

Classic

Understated Elegance

Available in gloss, matt and textured finishes depending on the decor chosen.




11 12

Verde Marble

Warm Grey

Zinc





Adding unmistakeable luxury to the performance and practicality of Perform Panel, our Elegance Collection focuses on warm, natural colours and textures, creating an oasis of calm within the modern home.

Warm

Natural

Unmistakeable Luxury

Available in gloss, matt and textured finishes depending on the decor chosen.







Carbon Elements



Cement





Lisbon

Argon



Lithium Elements



Marrakech

Lima










New Greystone







Quartz

Statuario Marble

Urban Fall



Tile

sizes to suit every style.



Royal Oak Brushed 600×300 200 x 2400 Herringbone Hexagonal




Cement Satin 600 x 300 600 x 600

Concrete Brushed

600 x 600

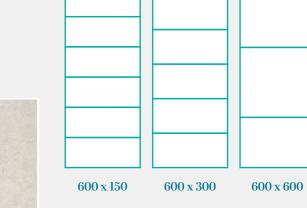


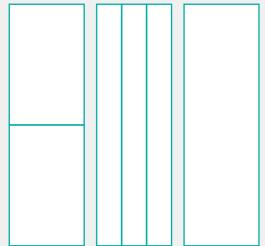
Star Blue Satin 600 x 300 600 x 600 Herringbone Hexagonal





Santorini Marble 600 x 600





White Marble Satin

600 x 600

600 x 1200

Black Velvet Satin 600 x 600 Herringbone Hexagonal



Natural Slate Brushed 600 x 600 600 x 1200 Herringbone Hexagonal



Stromboli Marble 600 x 1200

600 x 1200 All Over

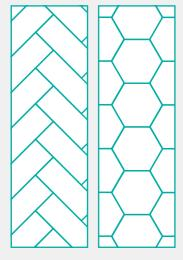
200 x 2400



Snow White Glossy 600 x 150 Herringbone Hexagonal



Federa Brushed All Over



Herringbone Hexagonal

All sizes are shown in millimetres



twelve stylish designs to complement any interior

of vinyl with the look of

traditional materials.



Aegean Brown Marble (Tile)



Dark Travertine (Tile)

Oyster Beige (Tile)

Antique Oak

(Narrow)



Autumn Sunstone (Tile)



Designed to last

Seamless installation

Built on



Natural Oak (Narrow)





Warm Mahogany (Narrow)



Guaranteed performance



Fit in a fraction of the time

Weathered Driftwood (Narrow)

Rustic Clay

(Tile)



Dark Mocha (Narrow)



Light Chestnut (Wide)



Classic Nutwood (Wide)

A panel for every project

Perform Panel works beautifully for bathrooms - and many other applications - whatever the interior design style.

And it's not just bathroom wet walls - Perform Panel offers worktops, kitchen splashbacks and flooring making it ideal for gyms, hospitals, shops and many more environments.

Scan here to order samples for your project







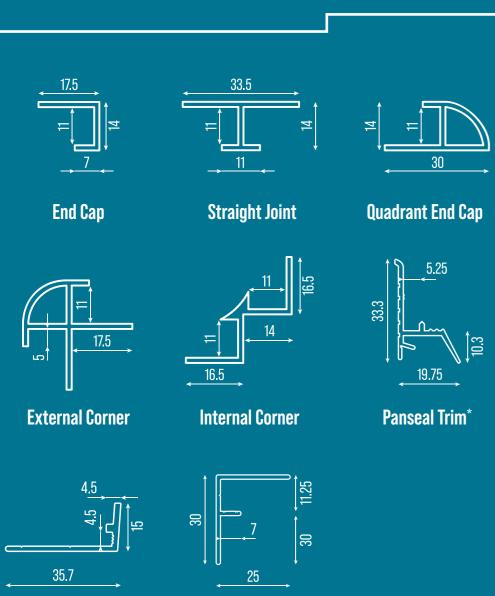





Trims

The perfect panel deserves the perfect trim. Seal and finish edges and joints with our range of wall panel trims, available in a variety of finishes including satin anodised aluminium, white, chrome, brushed black, brushed brass or black. Trim samples can be requested as part of a 'trim bundle' or in a specific finish.

All trims are available in 2450mm long sections, with the exception of the Panseal trim which is only available in 1850mm long sections.





Finishes

Perform Panel is available in a selection of different finishes, depending on the selected decor. These include gloss, matt and textured finishes.

Adhesive & Silicone

Our own brand adhesive and silicone sealant have been developed specifically to ensure optimum performance with our panels and trims. Colour matched silicone is available, subject to a minimum order.

21

Base Trim**

Hidden Corner Trim***

Specifications

Supplied in an 11mm thickness, with three standard sizes, in either an MDF (exterior or moisture resistant grade) or a WBP Plywood (5-ply Indonesian on standard panels or 7-ply Birch on Nu-lock panels) core.

2400 x 600mm

Plywood Weight MDF Weight	12kç 13kç
2400 x 900mm	
Plywood Weight MDF Weight	18kç 20kç
2400 x 1200mm	
Plywood Weight	24kç

*Nu-Lock panels have a slightly reduced face size. Working sizes are as follows:

2400 x 580mm | 2400 x 880mm | 2400 x 1180mm

Perform Panel can also be cut to specific sizes to suit the customers' requirements. Please get in touch if you wish to enquire about a custom size.

Supplied in a 10.2mm thickness with one standard size, in a 7-ply Birch plywood core. These come with tongue and groove fitting

2400 x 620 x 10.2mm (Pack of 2 boards 22.6kg)

riourns	
Tile	
457 x 300	(1.37m² per pack)
Narrow	
1220 x 176	(1.71m² per pack)
Wide	
1500 x 220	(1.98m² per pack)

Made with MR MDF core and balancer to the back and supplied with loose edging.


2400 x 380 x 32mm Square Edge

Tolerances

Length +/ 1.5mm

Width +/- 0.5mm Thickness +/- 0.5mm Curving Concave 2m Difference from level +/- 0.2mm

Curving Convex 1.00mm



Installation in hours, not days

With Perform Panel there's no grouting - which means no curing time and no messy clean-up. You can usually fit a full wall, using made-to-measure panels or standard sizes, in just a few hours. Particularly with our Nu-lock system, installation is fast, accurate and delivers seamless results that last a lifetime.

Scan here to view complete installation instructions





Just 163 years to bring you tomorrow's bathroom wall

Backed by a family company that's been serving the UK building industry since 1860, we strive for quality and safety when manufacturing every panel using state-of-the-art machinery and have achieved ISO 90001:2015 accreditation.

Our standard panels are manufactured using either a 5-ply plywood core or MDF (exterior or moisture resistant). Our Nu-lock panels are manufactured using a 7-ply Birch plywood core. The boards are bonded to HPL (High-Pressure Laminate) to the front face and a backing HPL to reverse. Paper forms the basis of High-Pressure Laminates. The paper is impregnated with phenolic and melamine resins,

dried and compressed to form a hard-wearing, stable coating. The laminate can be bonded to various substances and is resistant to most chemicals. With a vast range of experience in delivering products for multiple sectors, we take pride in our customer service and will guide you through the process to ensure you receive what is right for your specification and requirements.



 2ℓ


PVC Wall and Ceiling Panels wall and ceiling panels available are ideal for both domestic and but luxurious finish to any room. Matt Carrara

Wall Panels

Dimensions 2400 x 1000 x 10mm







White Gloss

White Sparkle

Travertine







Grey Marble

Retro Metallic

Pergamon Marble

Matt Carrara


Ceiling Panels

Dimensions

250 x 2600 x 7.5mm | 250 x 4000 x 7.5mm

Supplied in packs of 4





White Matt

White Gloss









Moderna White & Silver White Chrome

Ceiling Clad White

29

We also offer a range of PVC

in a variety of colours, which

commercial applications. All panels feature a tongue and groove click system making them easy to install for a quick





\bigcirc f \times in \bigcirc





A Donaldson Family Company

Aberdeen

25 Silverburn Crescent, Bridge of Don Industrial Estate, Aberdeen AB23 8EW

+44 (0)1224 823000

Barnsley

Unit 2B Shortwood Business Park, Shortwood Way, Barnsley S74 9LH

+44 (0)1224 027370

Birmingham

Unit 28 Elmdon Trading Estate, Marston Green, Birmingham B37 7HE

+44 (0)1224 823000

Bridgwater

1606 Carnival Way, North Petherton, Bridgwater TA6 6GY

+44 (0)1278 551520